



Energy · Quality · Controllability

# Interoperability for Networked Lighting Controls

June 4<sup>th</sup>, 2020

## DLC Vision for Interoperable NLC



• Enhanced market value



• Energy efficient buildings



Comfortable occupants



• Efficient facility operations



Market adoption and expansion



• Saving more electricity



#### **Research Team & Presenters**



Levin Nock DesignLights Consortium



Yao-Jung Wen Energy Solutions Ron Bernstein RBCG Consulting

100

(0)



Michael Poplawski Pacific Northwest National Lab



#### Agenda

- NLC interoperability introduction
- Research overview
- Use cases deep dive
- Bridging the gaps
- Looking ahead



## Logistics



- Audience is muted
- Use the Questions pane for subject matter questions to the panelists
- Use the Comments pane for logistics and discussion



# Interoperability



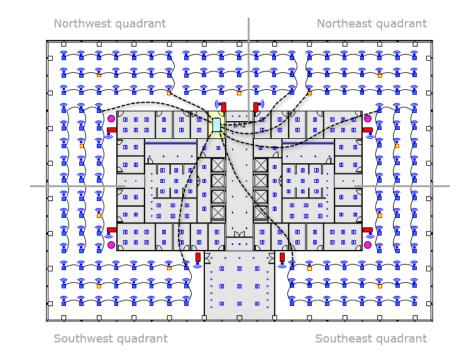
# **Intelligent Buildings**

- Highly autonomous and "think" on their own
  - Efficient operation
  - Comfortable, productive environment for occupants
  - Contribute to modern electric grid
- Intelligence relies on "interoperability"
  - The ability to communicate and exchange actionable information across building systems





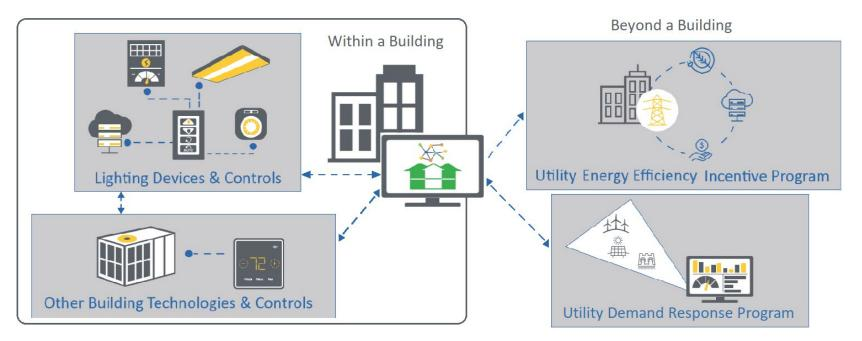
#### Ideal Sensor Placement: Networks for Power & Communication



As the backbone for rich sensor data, interoperability provided by Network Lighting Controls (NLCs) plays an increasingly important role!

## Interoperability Driven by "Use Cases"

- A series of interactions between an actor (NLC) and another actor
- Defined functionalities, data sets, and communication pathways
- To achieve a specific goal



# NLC Interoperability Research

### **Research Objective**

- Identify critical interoperability use cases
  - High stakeholder value
  - High energy savings, operational efficiencies, occupant satisfaction
  - Technologically feasible within the next 3 5 years
- Identify supportive interventions to advance the interoperability use cases
- Identify opportunities for DLC to accelerate the adoption of NLC interoperability



#### **Research Methodology**



 32 specific use cases identified across all sectors



Identify qualitative metrics

- Market size
- Energy savings
- Cost savings
- Performance
  enhancement
- Technical feasibility

#### Conduct outreach for stakeholder priorities

- Interviews with industry experts
- Online survey

Assess and select the top 3 use cases

- External systems integration
- Demand response load shedding
- Energy monitoring

Deep dive into the 3 top use cases



#### DLC's Research Methodology Engaged All Key Stakeholders



End Users



Lighting Designers, Engineers & Architects



Contractors & Energy Consultants



0

Integrators & Value Added Service Providers





#### **Research Report Discusses Use Cases in Great Detail**

- General use case description
- Highlighted use case example
- Stakeholder value
- Energy savings potential
- Market status and barriers
- Technical feasibility and gaps
- Supportive interventions

<text><image/><section-header><section-header><section-header></section-header></section-header></section-header></text>	siders surveyed, particularly among energy consultants, and NLC ted the general use case to be realized sumed that this use case involves basic nufacturer, lighting designer, arrily around the perceived small single building, especially when a - This highing these enforcements, utilities and possibly us of the substitutes and possibly	
The space registers that the space of t	a source and NLC cell of the general use case to be realized carding that this use case in be realized turned that this use case involves basic a too-way exclange of demand data, nufacturer, lighting designer, arise building, especially when a c. This highlights the varying levels reficience.	
Because intermittent renewable energy sources are becoming more puter Because intermittent renewable energy sources are becoming more puter valuable for grid stability and two carbon emissions. As LS/OR becomes more automated and valuable gread, it becomes useful across more time scales. <sup>2</sup> Highlighted use case example: Real-time dispatching and reporting to support demand Highlighted use case example: Real-time dispatching on one-way inputs into the BMS or NLC. However,	nufacturer, lighting designer, harily around the perceived small single building, especially when a . This highlights the varying levels meficiaries utilities	1
Valuation for a subject of the second state of the second state of the subject of	single building, especially when a This highlights the varying levels	
valuable role, a becomes useful account and the second sec	neficiaries utilities arying levels	
Nichlighted use case example: Real-time dispatching and the BMS or NLC. However, Nichlighted use case example: Real-time dispatching and the BMS or NLC. However, extension with two-way		
Highlighted use case example: Near one-way inputs into the BMS or Nec.	the of the said	
management have traditionally been used and consuming systems with a	ature, the key value a	
(DR) signation the shuilding's energy usage patterns	der group includes the following:	subility of real
Demand Response to a series of a demand of the response of the		educiator's above and forest
smart grinication, so that the buildings for load shed may be much	op .	sbailty of real-time and forecasted rid operator's ability to more educing greenhouse gas emissions.
Init to use to that the business. A request for load shed may be inter- demand control originator. A request for load shed may be inter- or an automated bid into the market as a price quantity pair. The NLC participates in this ecosystem as one of the load-responding building systems, as depicted in <b>Figure 3</b> . In this example, the various systems within a building, outlined is a dashed gray box (NLC, <b>Figure 3</b> . In this example, the various systems within a building, their real-time and forecasted energy usage <b>Figure 3</b> . In this example, the various systems within a building of the Bornard Bosponse water heater, onitie generation, etc.), communicate and manages the facility demand and system heater and the second system and the system of the system and the system of the sys	on and successful energy te incentive reporting and	Bas emissione
	in the ung and	initiate demand response with whereby an event is dispatch- ors are.
The NLC participates where various systems were the real-time the facility demand and	analysis and aggregation of	whereby an event is dispatched eported from the participating ected lighting loss
		ors are typical participation
or generation and A DR signal to an Ani The Facility and to be and	rgy codes, meeting	Stat Bhting predictate
or generation where the A GR signal is displaced by the Facility DR AP1 was determined by the approximate of	quirement and ensuring sign process.	Lied lighting loads areas scalable attention. Most upports real-time reporting ms may energy.
Automativeam building systems to snee building system enables the grid operator, enabling the grid operator,	management/	mol- real-time most
The visibility into the demande load reduction capacity to the manage grid demand.		mementation ms may emerge for occupied factor
The visibility into the demand of reduction capacity to the grad- and forecasted facility-level load reduction capacity to the grad- more effectively orchestrate DR events and manage grid demand.	etween users.	Soccupied facilities, and
more effectively Gria Un Automation system		tor-
The sectors and the sectors an	ESCOs): Better	e of receiving a DR ems have a name
Spire Second		
Loss Shet Region Facility DR API Water Heater	t, scalable by r granularity and	
NLC (EMS)	ned with LS/DR	voirement by voiret to receive DR rograms, there =
Red ore with the second	des to	
HVAC 4		
Figure 3. Contraction 180227 cont		tions, parking
the contect/unioadu/2018/02/Shift Demand-Response Finance		
Figure 3: Demand * Intervitentian organization of the control of	level. The 14	he lack of a
Interception And a California  Interception and types  Interception and types  Interception and types  Interception	and the	archy for rent, or
PLEASHed May 19, Jobs		on
- #120	36	ety litty
	17 of 43	ath.
and the second sec		
and view me		
Intercom	participating load, and, one allowed and one	
Published May for New	transactive energy and than a continue	~ /
1 st. 2020 North and Lighting Con-	di plot debrief	
And an a standard of the stand		
	18 of 43	

#### **Top 3 Use Cases**





# **External Systems Integration**

#### Use Case #1



Data from NLC components, such as luminaires, sensors, and controllers, is made available through an Application Programming Interface (API) to be utilized by other building systems to improve their

#### Example highlight: Occupancy data from NLC to inform HVAC operation

Zone-level real-time occupancy status from NLC occupancy sensors is used by the BMS to control HVAC parameters, e.g. ventilation rate and thermostat reset.

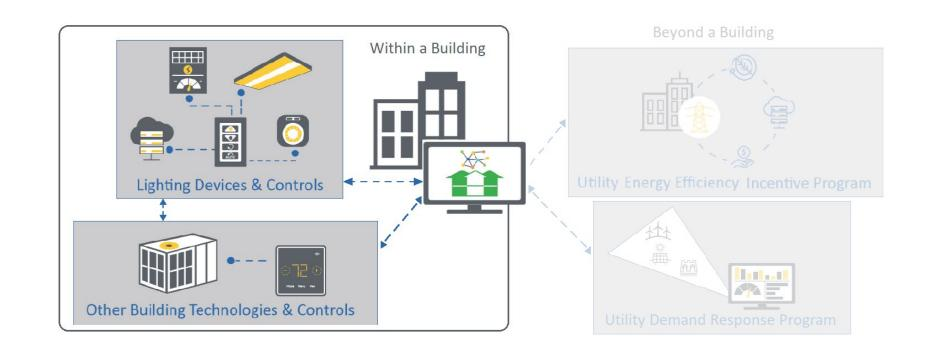
The BMS may roll up the zonal data to inform system-level controls and operations, e.g. chilled/hot water temperature adjustment and chilled/hot water flow rate reset.

Primary value – Building operators will benefit from higher operational efficiencies, lowered equipment and installation costs, and deeper energy savings.





#### **Interoperability Within a Building**





#### **Market Status & Barriers**



- Current standard practice
  - Data from the lighting system is seldom shared with BMS or HVAC systems
  - Systems-dedicated sensors and devices with largely duplicative functionalities
- State of NLC support
  - 45% of the DLC listed NLCs provide zone-/luminaire-level occupancy status data through an API
- Market barriers & technical challenges
  - Lack of a consistent representation of occupancy status exposed through the API across NLCs
  - Lack of cross-system integration specification in consulting engineering designs






# Leadership in Supportive Interventions

- Manufacturer
  - Provide public documentation of product integrations from two or more manufacturers
  - Include APIs as part of the NLC system purchase without restrictive terms and conditions
- Trade associations
  - Publish large-scale studies of energy and/or cost savings from integrations
  - Sponsor training and certification for specialists in lighting/HVAC/BMS integration
- Policy
  - Develop a standard for sharing occupancy status data through API
  - Specify integration of NLC/HVAC occupancy control as a pathway for building energy codes and green building programs





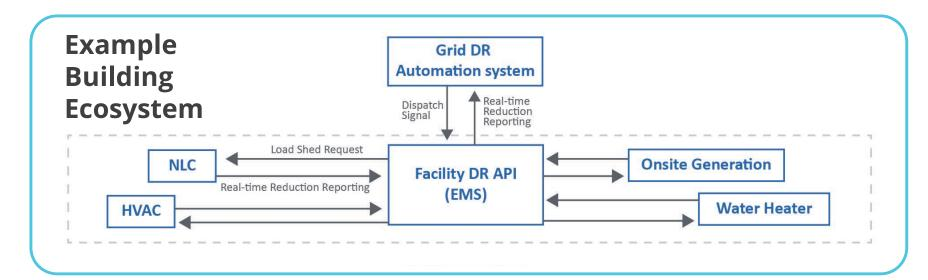
# Load Shedding (LS)/ Demand Response (DR)

#### Use Case #2



Two-way communication between a lighting system or building and a grid operator, energy aggregator, distributed energy management system, or microgrid to facilitate grid services beyond peak load reduction.

The NLC assesses occupant needs and communicates its load flexibility at any point in time, receives grid requests or incentives, modifies its energy consumption to meet grid needs, and reporting the power demand and energy consumption impacts that result from its modifications.





#### **Use Case #2 Example**

**Example highlight: Real-time dispatching and reporting** 

A grid service request is dispatched to the building Energy Management System (EMS) from the grid administrator for a load reduction estimate to which the building can commit. The EMS polls each subsystem, including the NLC, for the predicted load shed capacity at some future point in time, and responds back to the grid administrator.

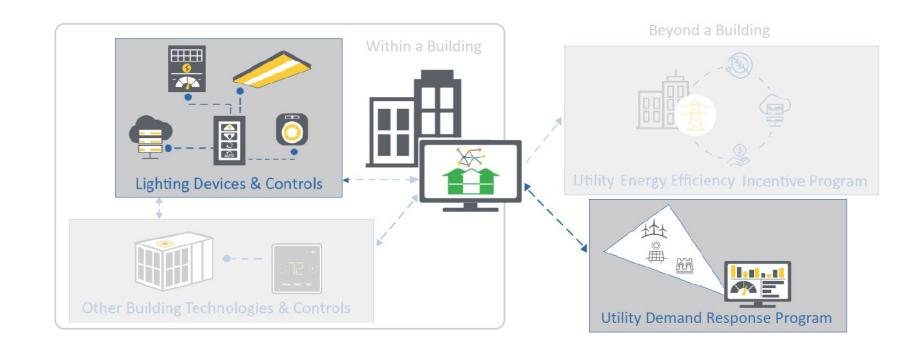
During the actual dispatch event, the EMS continues to poll the real-time power demand and energy consumption from the end-use systems and reports the overall building performance to the grid administrator.

*Primary value – Utilities (grid operators) can keep energy procurement cost low and return the savings to the customers as program participation incentives.* 





#### **Interoperability Beyond a Building**





#### **Market Status & Barriers**



- Current standard practice
  - Lighting loads rarely participate in DR events, and do so very modestly when they do, in order to facilitate utility direct control/dispatch while simultaneously managing the risk of not meeting occupant needs
  - Advanced DR protocols already support two-way communication but are not yet utilized in retail DR programs
- State of NLC support
  - 62% DLC listed NLCs can receive a DR dispatch signal
  - 15% DLC listed NLCs can report real-time power demand and energy consumption
- Market barriers & technical challenges
  - Lack of a well-established grid service ecosystem
  - Lack of well-defined and proven strategies for assessing occupant lighting needs and communicating load flexibility in varying future time frames



# Leadership in Supportive Interventions

- Stakeholders
  - Manufacturers and energy scientists provide guidance for assessing and communicating lighting load flexibility in varying future time frames for specific lighting applications, building types, and prioritizations.
  - Lighting scientists and specifiers provide guidance for assessing and communicating occupant lighting needs in varying future time frames for specific lighting applications, building types, and prioritizations.
  - Utilities integrate energy efficiency and LS/DR programs and conduct pilot programs that utilize twoway LS/DR communication
- Trade associations
  - Develop training programs to for configuring NLC for LS/DR purposes
- Policy
  - Standardize NLC energy reporting accuracy and other requirements for LS/DR purposes
  - Standardize protocol and data model for communicating load flexibility and response across building systems





# **Energy Monitoring**

### Use Case #3



Lighting system energy data is reported by the NLC and shared with authorized entities over the Internet.

Example highlight: Energy data reporting to a utility for incentive savings verification

A utility's energy efficiency program requires the NLC to report system-level energy usage at a 15-minute interval in standard API format for the duration of one year.

The energy data is transmitted to the utility's repository over the Internet at a regular interval. The energy data from all program participants is used to verify:

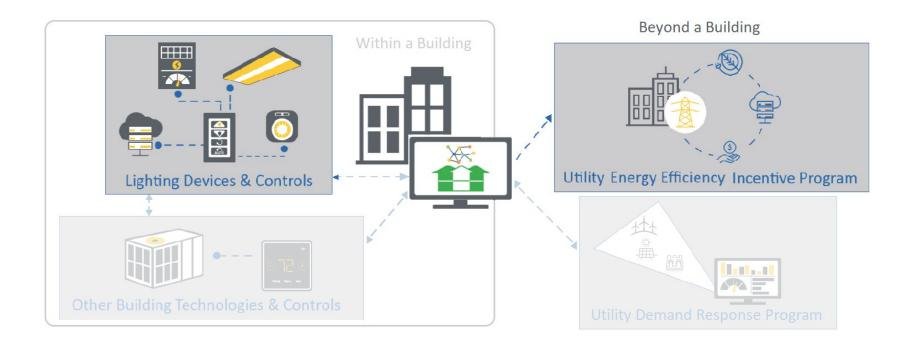
- 1) energy performance of individual incentivized systems, and
- 2) program-level effectiveness and cost benefit.

*Primary value – Utilities can claim more accurate program savings, streamline program implementation, and provide higher incentives to the customers.* 





#### **Another Interoperability Beyond a Building**





### Energy Efficiency Programs Requiring NLC Energy Data



- AEP Ohio <u>Networked Lighting Controls Program</u>
- ComEd <u>Networked Lighting System Incentives</u> (page 6)
- Consumers Energy <u>Networked Lighting Controls Incentives</u> (page 18)
- Focus on Energy <u>Networked Lighting Controls Offering</u>
- Energy Trust Whole Building and Path to Net Zero Offering



#### **Market Status & Barriers**



- Current standard practice
  - Several utility NLC programs require submissions of NLC energy data to verify savings
  - CSV export is the predominant method of extracting energy data from NLCs
- State of NLC support
  - 87% DLC listed NLCs support energy monitoring in various capacities
  - 21% DLC listed NLCs support API access to historical energy data
- Market barriers & technical challenges
  - Inconsistent data access and reporting format requirements
  - Lack of standard for automatic data intake mechanism and process



# Leadership in Supportive Interventions

- Utilities
  - Define the energy data formatting and reporting requirements for energy efficiency programs, consumable by APIs
  - Establish an energy data repository and an automatic data intake process under energy efficiency programs
- Policy
  - Standardize data model for NLC energy reporting to utility efficiency programs
  - Develop test procedures for native NLC energy monitoring accuracy and application-specific accuracy recommendations




# **Bridging The Gaps**



## **Overarching Gaps**

- Data requirements
  - Data format and granularity not fully articulated for each interoperability use case
- Project development examples
  - Quantifying value to the stakeholders
  - Resolving conflicts amongst industry actors
  - Developing consensus-based data and interoperability standards
- Product development
  - Products and systems not designed with the foresight for interoperability, causing sharing data across systems and utilizing shared data a cost-prohibitive afterthought





## **Bridging the Gaps & Looking Ahead**

- Stakeholder groups with the most to gain to assume leadership and drive the realization of the specific interoperability use case
- Create a virtuous cycle to realize the use cases
  - Sponsor demonstrations and case studies to quantify values and identify best practices
  - Result in policy-level impact for standardized implementations
- Realize the next high-impact use cases leveraging the virtuous cycle

Energy · Quality · Controllability



# **Specify Interoperability**

The report can help specify interoperability:

- Describe interoperability needs by use cases
- Capture the use cases following the same thought process described in the report
- Follow the examples provided in the report to analyze each use case and identify technical design criteria






#### Next Steps: Develop DLC's Role in Interoperability



- Interoperability is essential to the DLC's mission
- Advancing the state of NLC interoperability
  - Multi-year plan for the DLC NLC Qualified Product List (QPL)
  - Work with DLC stakeholders to promote interoperability based on use case value







#### **Resources Now**

- Research Report Interoperability for Networked Lighting Controls
  - <u>https://www.designlights.org/lighting-controls/reports-tools-resources/interoperability-for-networked-lighting-controls/</u>





### **Resources Soon in June**

- Blog Post Moving Closer towards Intelligent Buildings: Interoperable Networked Lighting Controls
  - <u>https://blog.designlights.org/</u>





### **Resources Soon in June**

- Blog Post Moving Closer towards Intelligent Buildings: Interoperable Networked Lighting Controls (coming in June)
  - <u>https://blog.designlights.org/</u>
- This webinar
  - <u>https://www.designlights.org/news-events/webinars/</u>





### **Resources Soon in June**

- Blog Post Moving Closer towards Intelligent Buildings: Interoperable Networked Lighting Controls (coming in June)
  - <u>https://blog.designlights.org/</u>
- This webinar
  - <u>https://www.designlights.org/news-events/webinars/</u>
- DLC NLC Technical Requirements
  - <u>https://www.designlights.org/lighting-controls/qualify-a-system/technical-requirements/</u>



#### Thank You to Our Co-Sponsor





#### Integrated Lighting Campaign (ILC)

to launch during the 2020 Better Buildings, Better Plants Summit https://betterbuildingssolutioncenter.energy.gov/summit

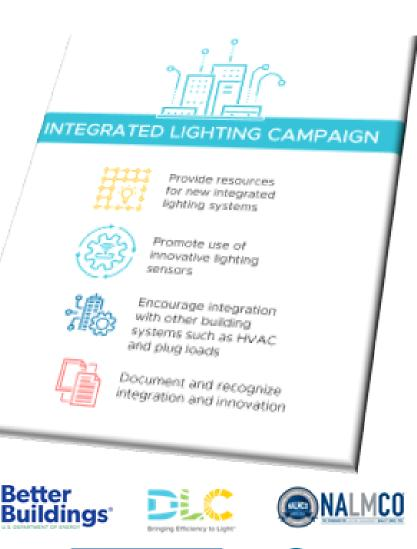
- Simple and free to join
- Access and updates about valuable <u>resources</u>
- Recognition for innovative lighting installations

Supporters promote the ILC to their customers. Their feedback about customer's needs regarding lighting system integration is welcomed as the campaign develops resources to further increase lighting integration.

Participants gain recognition for innovative projects. There is also limited technical assistance for planning, analyzing, or implementing integrated lighting systems.

GS۵

Workshop about the ILC at the Summit on June 10<sup>th</sup> -The Next Frontier in Lighting: Get Connected with the Integrated Lighting Campaign https://betterbuildingssolutioncenter.energy.gov/summit/2020-sessions#Wednesday



IGHTING

CONTROLS





Energy · Quality · Controllability

The DLC is a non-profit organization whose mission is to achieve energy optimization by enabling interconnected solutions with a focus on quality for people and the environment.

https://www.designlights.org/

